
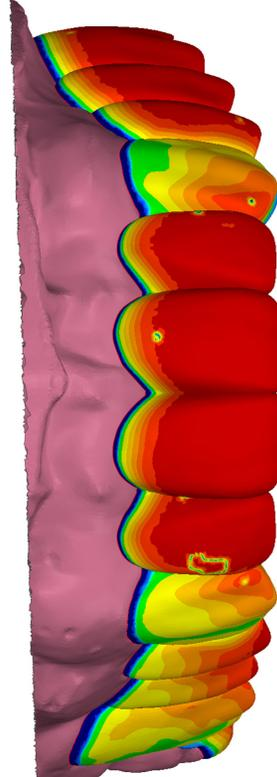
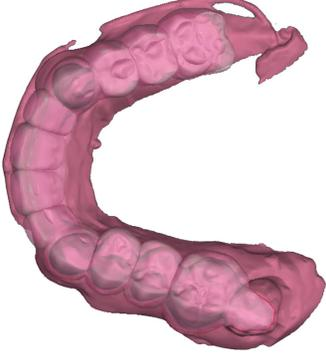




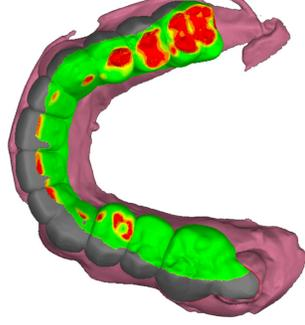
Appliance Tooth #9: 14.16mm



CN368596.002
Pan 5716



This spectrum represents the thickness of the material. It is measured from the outer surface to the inner surface of the appliance.



This spectrum represents the distance from the appliance to the opposing surface. The opposing surface may be natural dentition or another Snap-On Smile appliance.